

Mountain Sky

2023-2024 Student Survey Fall 2023



Report created by Panorama Education





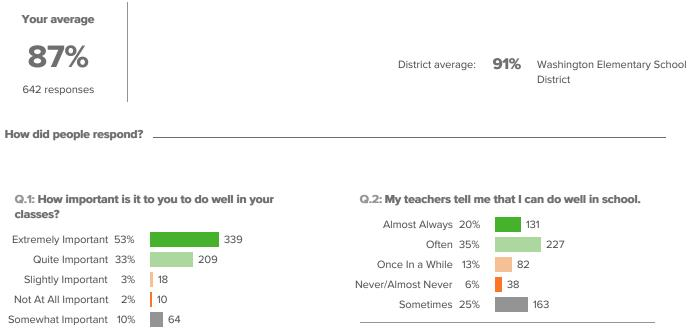
Summary

Topic Description	Results	Compa	Comparison	
Academic preparation	87 %	91%	Washington Elementary School District	
School Climate Perceptions of the overall social and learning climate of the school.	67 %	77%	Washington Elementary School District	
School Safety Perceptions of student physical and psychological safety at school.	54%	70%	Washington Elementary School District	
School operations	63%	75%	Washington Elementary School District	
Self-Management How well students manage their emotions, thoughts, and behaviors in different situations.	75%	70%	Washington Elementary School District	
Social Awareness How well students consider the perspectives of others and empathize with them.	74%	79 %	Washington Elementary School District	
Student Engagement	52%	59%	Washington Elementary School District	
Supportive Relationships How supported students feel through their relationships with friends, family, and adults at school.	83%	85%	Washington Elementary School District	

642 responses



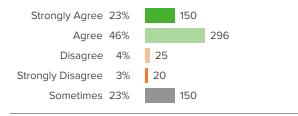
Academic preparation



Favorable: 95%

Favorable: 75%

Q.3: My classes are preparing me to do well in the next grade.

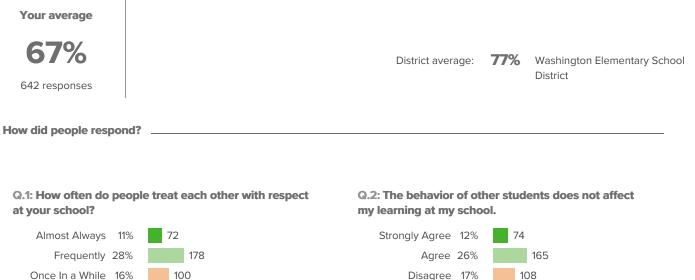


Favorable: 91%

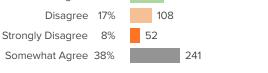


School Climate

Never/Almost Never



Favorable: **61%**



Favorable: 60%

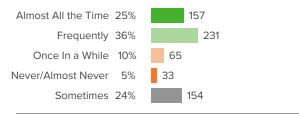
Q.3: At your school, adults treat students with respect.

59

231

9%

Sometimes 36%



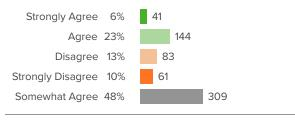
Favorable: 80%



School Safety

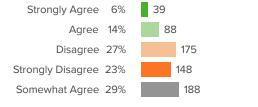


Q.1: Students in my school can disagree with each other without using physical contact.



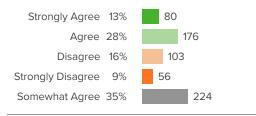
Favorable: 56%

Q.2: Students in my school do not bully other students.



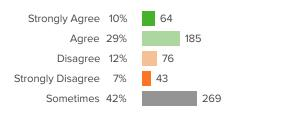
Favorable: 28%

Q.3: I do not worry about my physical safety while at school.



Favorable: 62%

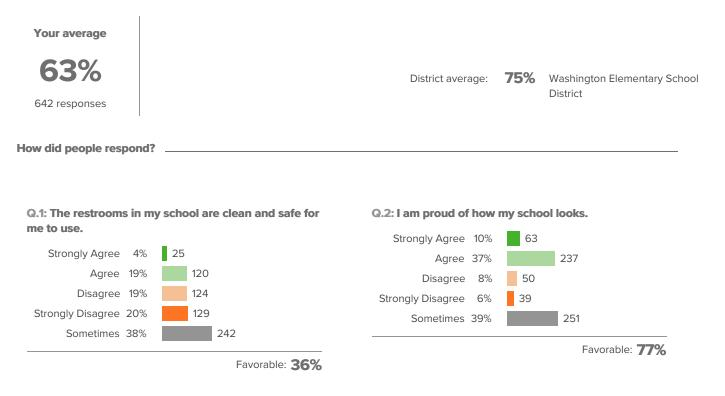
Q.4: If a student is bullied in school, they know how to get help.



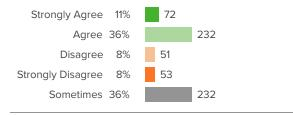
Favorable: 68%



School operations



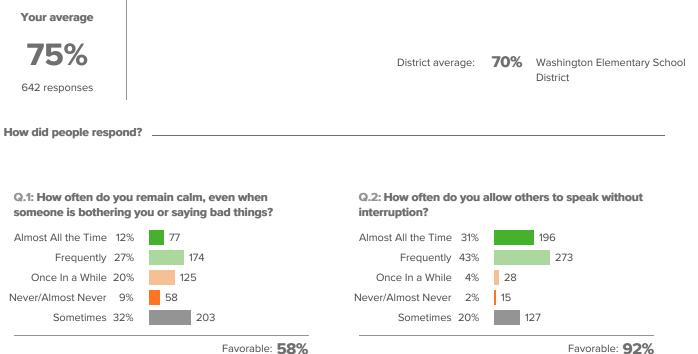
Q.3: My school cafeteria is a clean and safe place for me to eat.



Favorable: 75%



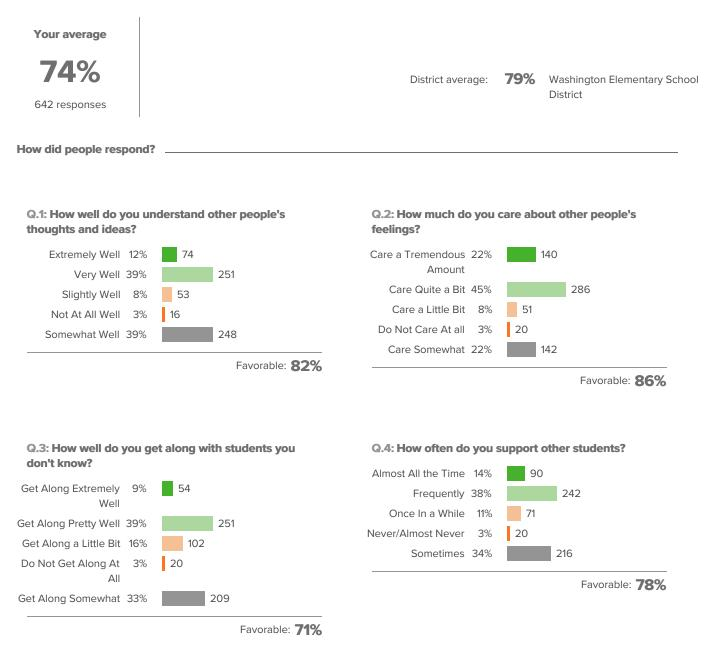
Self-Management



Favorable: 58%



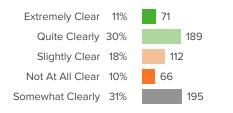
Social Awareness



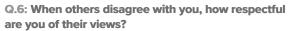


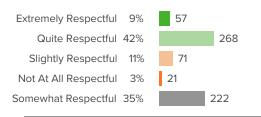


Q.5: How clearly are you able to name and understand your feelings?



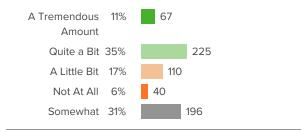
Favorable: 59%





Favorable: 78%

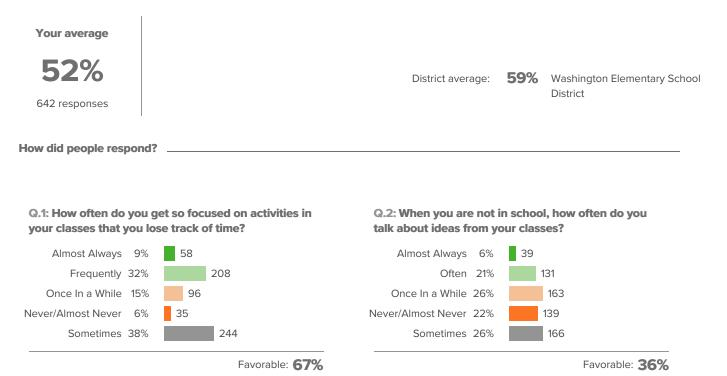
Q.7: To what extent are you able to stand up for yourself without judging others?



Favorable: 66%



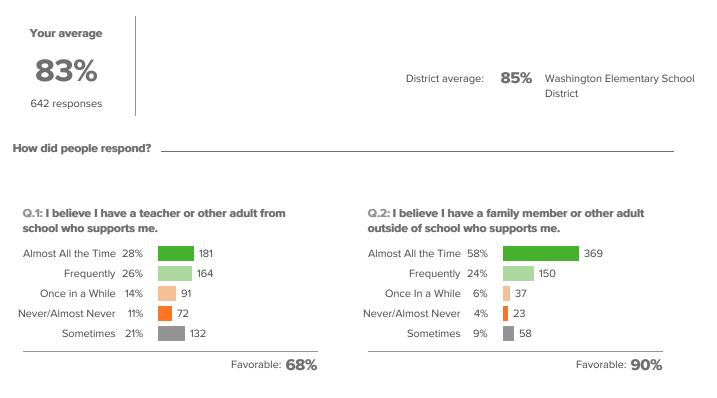
Student Engagement



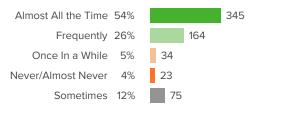
Page 10 of 11 | This report was created on Monday, February 26, 2024



Supportive Relationships



Q.3: I believe I have a friend from school who supports me.



Favorable: 90%